

HEAVY-DUTY FORKLIFT-KARRIERS

Models 285A-HD and 285AM-HD

Lift and Dispense a Drum with Your Forklift

Heavy-Duty Forklift-Karriers - 1500 Lb. (680 kg) Capacity

Quickly mounts on your forklift

MADE

IN

USA

- No tools or truck modifications
- No electric or hydraulic connections
- Provides controlled drum pouring
- Allows 360⁰ drum tilt control in both directions
- Eliminates backbreaking labor and dangerous, makeshift methods
- Model 285AM-HD has spark resistant parts

Morse Heavy-Duty Forklift-Karriers have a 20' (6 m) long pull chain loop with 10' (3 m) drop so you control drum tilting, 360° in either direction. Dispense a drum right from your forklift. Can also be ordered with Hand Crank or Hand Wheel option for use only within reach.

We recommend the MORStop Tilt-Brake option to automatically hold the drum tilt angle unitl you move it. This prevents a partially full, unbalanced drum from turning out of control, even when the contents shift from one end to the other.

Model	Description	MORStop Tilt-Brake Option	Hand Crank Option	Hand Wheel Option	Adaptors for Smaller Drum
285A-HD	Forklift-Karrier	3900i-P	X02-285	X03-285	55/30 Series
285AM-HD	Forklift-Karrier with Spark Resistant Parts	3900i-P	X02-285M	X03-285M	55/30M Series
285A-HDSS	Stainless Steel Heavy-Duty Forklift-Karrier	3900SSi-P	X02-285HDSS	X03-285HDSS	55/30SS Series

> > Click to Watch Video < <

M Orum Handling System

 Automatically adjusts for 22" to 23.5" (56 to 59.7 cm) diameter drum Accepts Diameter Adaptors

for your smaller drum



 Bolt-on Top Rim Clamp or Bracket Assembly to handle a plastic or fiber drum

- Includes a flexible cover on the cinch chain to help protect the sidewall of your drum
- Incorporates alloy cinch chain and durable stress relief weld joints

285A-HD, 285AM-HD, 285A-HDSS

 Chain wheel tilt control with 60:1 gear ratio and safety cover

+ Handle drum with drum faucet in place

• 1500 Lb. (680 kg) full-drum capacity

(800 Lb. (363 kg) half-full* drum capacity).

Half-full rating is an indication of capacity for tilting an unbalanced, bottom-heavy drum. A partially full drum with unbalanced and shifting load is harder to tilt than a full drum.

Ships Domestic: Class 70, L42" x W34" x H23" (107 x 87 x 59 cm) Ship Weight: ~175 Lb. (80 kg)

MORCINCH[™] Drum Handling System

Rimless Plastic Drum Bracket Assembly Handle rimless poly drum or more securely handle a fiber drum



The **Bracket Assembly** provides a brace at top and bottom of your drum to prevent it from slipping lengthways through the drum holder. The Bracket Assembly is required to handle a rimless plastic drum, and recommended to more securely handle a fiber drum. It adjusts for 31" to 39" (79 to 99 cm) tall drum.

Kit # 4556-P Bracket Assembly Kit # 4556M-P Spark Resistant Rimmed Plastic Drum <u>Top Rim Clamp</u> for 55-gallon (210 liter) rimmed plastic or fiber drum



The **Top Rim Clamp** grips the upper rim of your drum to prevent it from slipping through the drum holder. Use to handle a 55-gallon (210 liter) rimmed plastic or fiber drum. To handle a 55-gallon plastic drum with top rim, you must install either the Bracket Assembly or the Top Rim Clamp.

Kit # 4560-P Rim Clamp Assembly Kit # 4560M-P Spark Resistant Rim Smaller Drum Diameter Adaptors for Smaller Diameter Drum



Diameter Adaptors insert into the drum holder to handle a smaller drum. Select the correct size Diameter Adaptor for each drum. Spark resistant and stainless steel Diameter Adaptors also available.

Web Strap with Ratchet

Option # 5115i-P Web Strap and Ratchet installed (not for spark resistant models)

(315) 437-8475



We recommend **Option # 3900i-P** <u>MORStop Tilt-Brake</u> factory installed on your Forklift-Karrier is recommended to automatically hold the drum tilt angle.

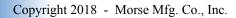
Kit # 3900-P MORStop Tilt-Brake Kit for field installation.



or X02-285M 9" (22.9 cm) Hand Crank

727 West Manlius St. East Syracuse, NY, 13057 USA





morsedrum.com

service@morsedrum.com



HEAVY-DUTY FORKLIFT-KARRIERS

Models 285A-HD and 285AM-HD

Drive your truck forks into the Heavy-Duty

Dismount and screw down the safety locks

Drive to a drum at ground level, so that

Secure your drum in the drum holder between drum ribs... no tools are needed.

adjust the Bracket Assembly height.

To control turning of the drum without

leaving your seat, pull the chain loop

for complete control of drum tilting.

To remove drum from your Heavy-

Duty Forklift-Karrier, turn the ratchet handle clockwise to relieve pressure on the ratchet teeth, lift pawl handle to release teeth engagement, then rotate

Raise your forklift carriage and the

To secure drum, drape the cinch chain with flexible chain cover across the front of the drum, insert one link into the slot on the ratchet handle, and turn the ratchet handle clockwise to tighten the cinch chain

the drum holder meets the center of your

Forklift-Karrier's fork pockets.

to grip the forks.

around the drum.

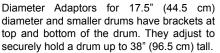
location

drum.

Diameter Adaptors

Diameter Adaptors allow your Forklift-Karrier to handle a smaller drum. Simply place the correct size Diameter Adaptor into the drum holder. When you complete dispensing from your smaller drum, simply lift the Diameter Adaptor out of the drum holder to return to handling a 55-gallon (210 liter) drum.





Spark resistant and stainless steel Diameter Adaptors are available for the same diameter ranges.



1.

2.

3.

4.

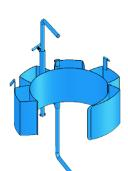
5.

6.

7.

8

Model 55/30-19

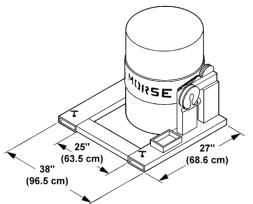


Model 55/30-17.5

DIAMETER ADAPTORS							
DIAMETER ADAPTORS	SPARK RESISTANT DIAMETER ADAPTORS	STAINLESS STEEL DIAMETER ADAPTORS	FITS DIAMETER	DOMESTIC SHIP WEIGHT			
55/30-20.5	55/30M-20.5	55/30SS-20.5	20" to 20.5" (50.8 to 52.1 cm)	20 Lb. (9 kg)			
55/30-19	55/30M-19	55/30SS-19	18.5" to 19" (47 to 48.3 cm)	24 Lb. (11 kg)			
55/30-17.5	55/30M-17.5	55/30SS-17.5	17" to 17.5" (43.2 to 44.5 cm)	35 Lb. (16 kg)			
55/30-16	55/30M-16	55/30SS-16	15.5" to 16" 39.4 to 40.6 cm)	35 Lb. (16 kg)			
55/30-14.5	55/30M-14.5	55/30SS-14.5	14" to 14.5" (35.6 to 36.8 cm)	36 Lb. (16 kg)			

285 Series Dimensions

IMPORTANT: Requires 25" Between Forks



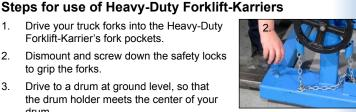
Fork pocket openings are 6.5" wide x 2.5" high (16.5 x 6.35 cm). Fork pockets are 26.5" deep (67.3 cm).

Inside width between forks MUST be at least 25" (63.5 cm). NOTE: Standard loop of pull chain extends approximately 10' (3

m) beyond the chain wheel. Custom lengths are available.

morsedrum.com

Copyright 2018 - Morse Mfg. Co., Inc.



IADE

IN

USA





the ratchet handle counter clockwise to loosen the chain and allow its removal from the slot on the ratchet handle.



Custom Drum Handler

Custom model 185S-HD-FP handles drum completely below the forks or below-hook

Use with:

- Walkie Stacker Requires 17-7/17" (44.3 cm) between forks
- Forklift
- **Crane or Hoist** below-hook