

Saf-T-Stor® Gas Cylinder Storage Cabinet Saf-T-4 Assembly Instructions

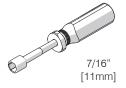
Providing Reliable Engineered Solutions

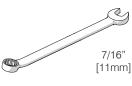
TABLE OF CONTENTS:

- PAGE 1 | COVER, TOOLS REQ'D
- PAGE 2 | HARDWARE PROVIDED & PARTS LIST
- PAGE 3 | ASSEMBLY INSTRUCTIONS
- PAGE 4 ASSEMBLY INSTRUCTIONS (CONTINUED)



TOOLS REQUIRED:

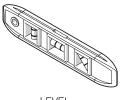




OPEN END WRENCH

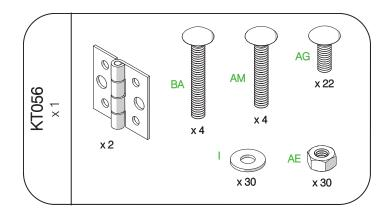






LEVEL

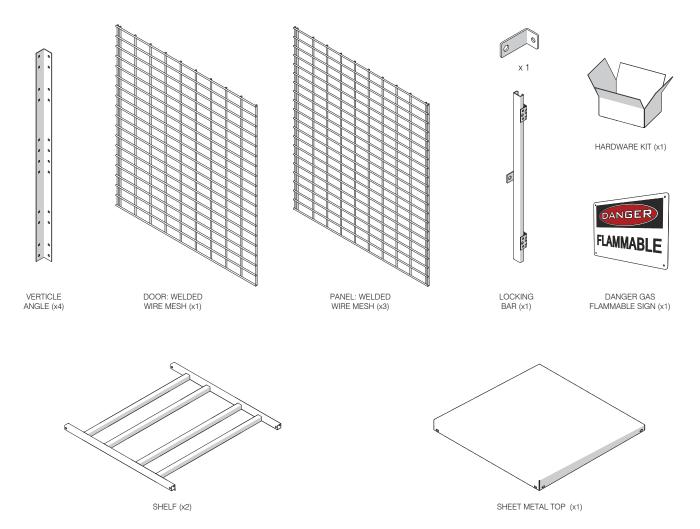
HARDWARE PROVIDED:

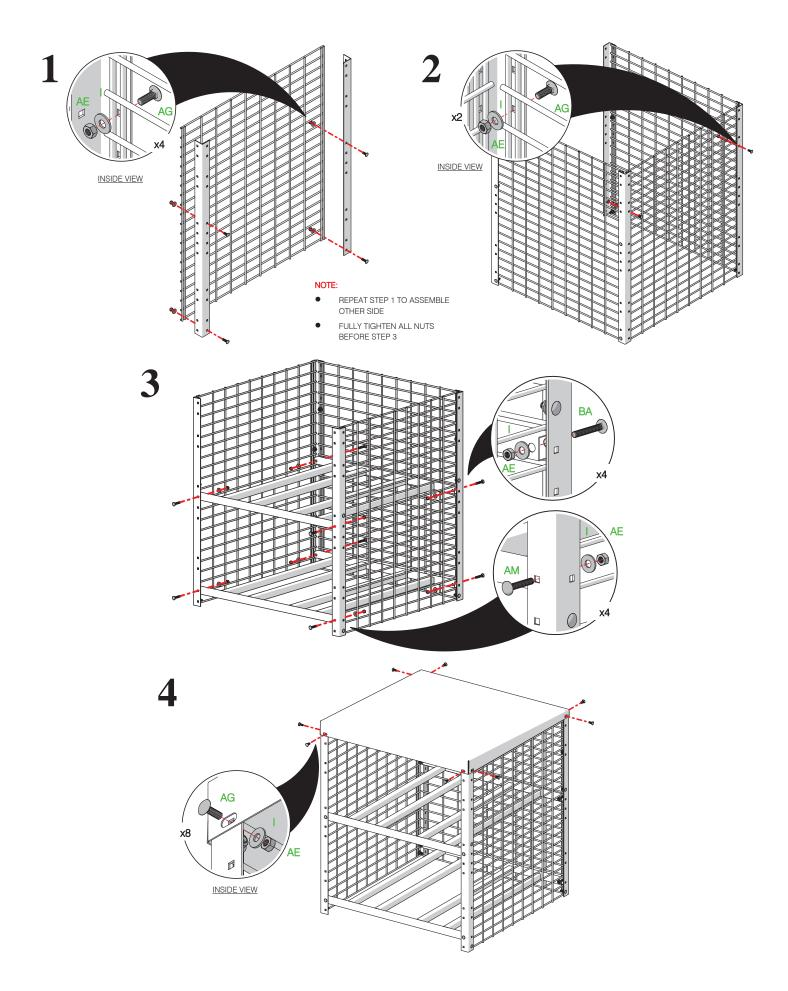


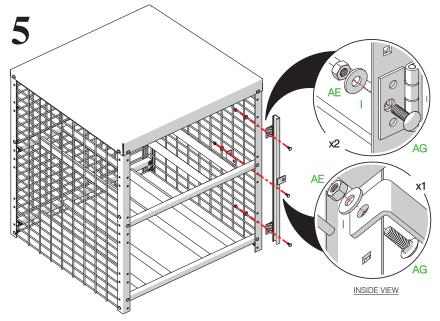
HARDWARE LIST:

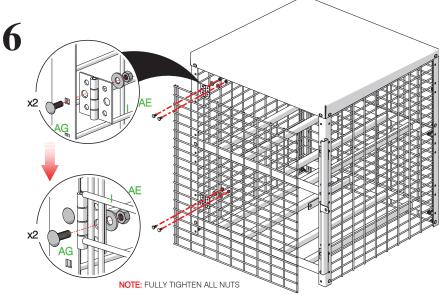
- 1/4" FLAT WASHER (I)
- (AE) 1/4"-20 HEX NUT
- (AG) 1/4"-20 x 3/4" SQUARE NECK CARRIAGE BOLT
- (AM) $1/4"-20 \times 1-1/2"$ SQUARE NECK CARRIAGE BOLT (BA) $1/4"-20 \times 1-3/4"$ SQUARE NECK CARRIAGE BOLT

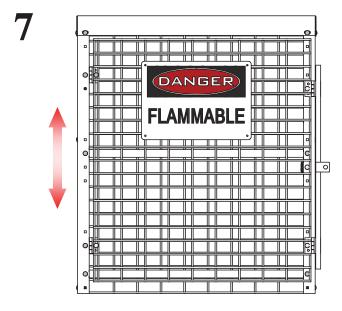
PARTS LIST:











NOTE:

- CHECK DOOR ALIGNMENT, ADJUST DOOR HEIGHT ACCORDINGLY.
- ZIP TIE DANGER SIGN TO LOCKER DOOR