

Saf-T-Stor® Gas Cylinder Storage Cabinet Saf-T-10 Assembly Instructions

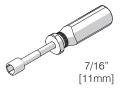
Providing Reliable Engineered Solutions

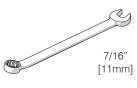
# TABLE OF CONTENTS:

- PAGE 1 | COVER, TOOLS REQ'D
- PAGE 2 | HARDWARE PROVIDED & PARTS LIST
- PAGE 3 | ASSEMBLY INSTRUCTIONS
- PAGE 4 | ASSEMBLY INSTRUCTIONS (CONTINUED)



## TOOLS REQUIRED:

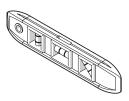




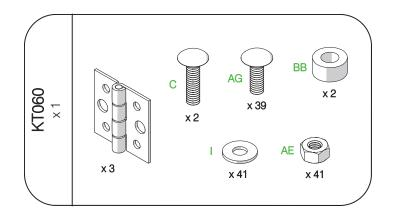
OPEN END WRENCH



MEASURING TAPE



## HARDWARE PROVIDED:



#### HARDWARE LIST:

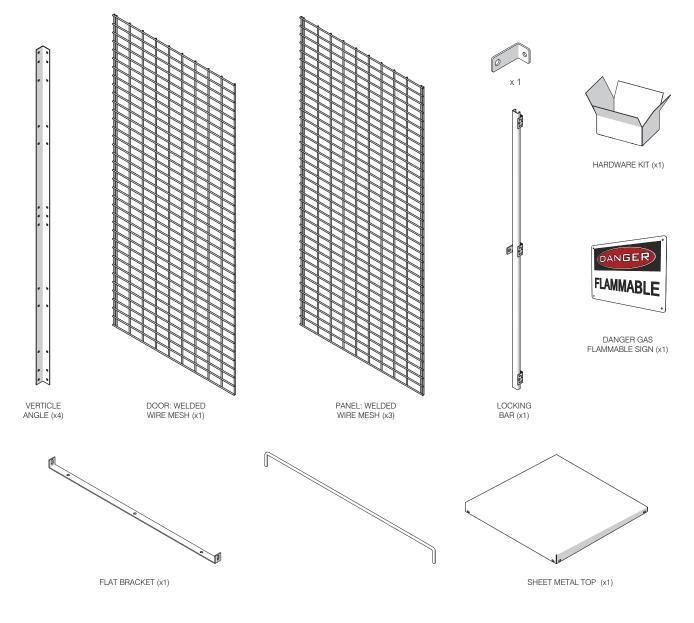
(C) 1/4"-20 x 1" SQUARE NECK CARRIAGE BOLT

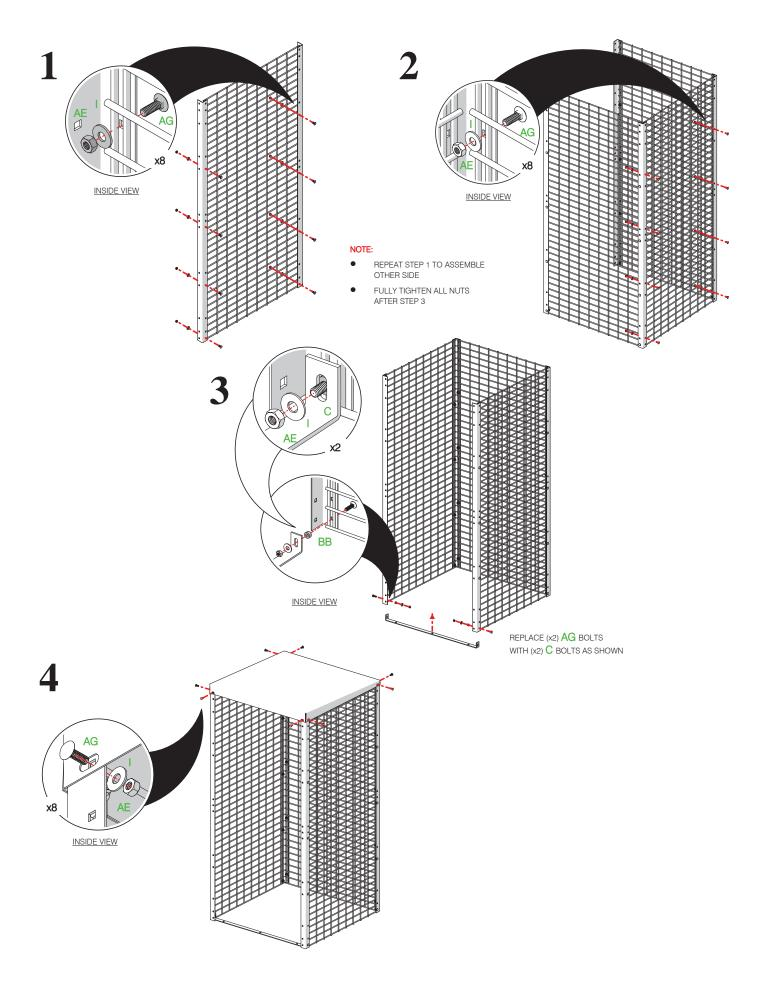
(I) 1/4" FLAT WASHER

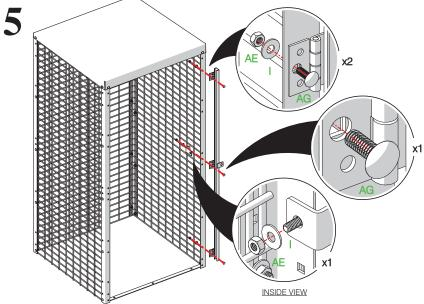
(AE) 1/4"-20 HEX NUT

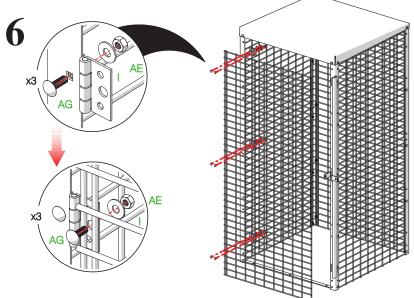
- (AG) 1/4"-20 x 3/4" SQUARE NECK CARRIAGE BOLT
- (BB) 1/4" LENGTH PLASTIC SPACER

### PARTS LIST:









NOTE: FULLY TIGHTEN ALL NUTS

NOTE:

- CHECK DOOR ALIGNMENT, ADJUST DOOR HEIGHT ACCORDINGLY.
- ZIP TIE DANGER SIGN TO LOCKER DOOR

