Lista Industrial Workbenches



RUGGED, DURABLE WORKSPACE SOLUTIONS TO SUIT ANY ENVIRONMENT

Lista Industrial Workbenches



Industrial Workbench Examples 12

Industrial Workbench Easy-Order Combinations 14

Industrial Workbench Easy-Order Mobile Combinations 16







Lista Industrial Workbench Features

Rugged. Durable. Built to handle the harshest work environments. Lista's industrial workbenches feature flexible standard components and can be cost-effectively customconfigured to meet the specific needs of your application.

Feature: Wide choice of above-worksurface accessories

Create task-specific configurations.

Benefit: Greater productivity and efficiency

Feature: Variety of worksurfaces

Durable tops come in a variety of sizes.

Benefit: Worksurface always appropriate to application

Feature: Removable lock core

Locks can be replaced in the field.

Benefit: Greater security, easy replacement

Feature: Ergonomic handles

When drawers are closed, handles are flush with housing so nothing protrudes. Drawer handles are located at top of drawer.

Benefit: Improves safety, appearance and ergonomics

Feature: Customizable drawer compartments

A wide variety of drawer accessories for maximum partitioning flexibility.

Benefit: Better organization, faster retrieval

Feature: Choice of pedestal sizes and styles

Wide variety of workbench support options.

Benefit: Customized to your needs

Feature: Heavy-duty welded leg

One-piece leg with bottom hole for optional leveling glides.

Benefit: Provides support for heavy-duty applications



Feature: Mobility

Cabinets and legs are available with casters.

Benefit: Work areas can easily be reconfigured, components can be moved to and from the work site





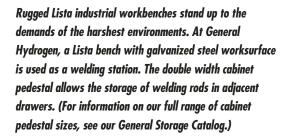
Lista Industrial Workbenches Make Any Workspace Work

Lista's rugged industrial workbench systems and their large variety of accessories can be configured to suit almost any application or working environment.

Sets of workbenches make maximum use of the available space in this machine tool room at the Mercedes-Benz Training Center.










Workbenches with bolting adjustable height legs allow this avionics repair facility to adjust the workbench height as personnel and usage change over time.

Heavy-duty Lista industrial workbenches combine with Lista stacked cabinets to create an organized, efficient workspace that stands up to the challenges of this marine emergency response company.





Magnum 2000, a manufacturer of precision-turned parts, equipped their Quality Control lab with heavy-duty industrial workbenches for pre-set equipment and the assembly and disassembly of manufacturing tools.

Sturdy industrial workbenches at the Con Edison Corporate Learning Center have rugged galvanized steel worksurfaces for extra durability.

Specialized testing equipment and heavy-duty components on the worksurfaces enhance this durable, ergonomic workspace.



Easy-Order Industrial Workbenches

Easy-Order workbenches include MP Width (22 ³/16" wide) cabinet pedestals (see page 45 for description). Customer-specified cabinet pedestals (shown in gray) must be ordered separately — for Easy-Order cabinet pedestals, see pages 40-41 for Narrow Width cabinets and pages 46-47 for MP Width cabinets.

How to order an Easy-Order Industrial Workbench

- 1. Select Easy-Order workbench configuration.
- 2. Select worksurface style. See page 31 for descriptions.

LTS = Lista Top GLS = Galvanized steel PLS = Plastic laminate BTS = Butcher block

All worksurfaces have a standard square edge and are 30" deep.

3. Select worksurface size.

4830 = 48" long x 30" deep 6030 = 60" long x 30" deep **7230** = 72" long x 30" deep **9630** = 96" long x 30" deep

4. □ **Select paint color.** For color chart, see back cover or below.

EXAMPLE: to order a WB1201 workbench with a 72" long plastic laminate worksurface and Bright Blue paint, the part number would be WB1201-PL\$7230BB.

5. Select cabinet pedestals (for WB03xx and WB06xx configurations). For Easy-Order pedestals, see pages 40-41 for Narrow Width cabinets and pages 46-47 for MP Width cabinets.

EXAMPLE (CUSTOMER-SPECIFIED

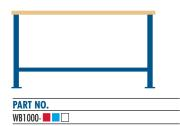
CABINETS): to order a WB0300 workbench with a 72" long plastic laminate worksurface, and an MP0750-0601NA cabinet pedestal with Bright Blue paint, the workbench part number would be WB0300-PLS7230BB, and the cabinet part number would be MP0750-0601NA-NBRGBB.

Workbenches with 2 Lista Legs

Includes

- 2 Lista Legs (legs are 33 ½" high)

9630 size worksurface available only in butcher block for these Easy-Order benches



Workbenches with 2 Legs and

Includes

- 2 Lista Legs (legs are 33 ½" high)
- 1 HC/MP150-WB-RG hanging drawer

9630 size worksurface available only in butcher block for these Easy-Order benches



PART NO. WB1100-

Workbenches with 1 Leg and

Includes

- 1 Lista Leg (leg is 33 ½" high)
- 1 MP0600-0402NA-F6RG cabinet

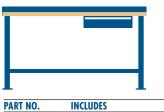
9630 size worksurface available only in butcher block for these Easy-Order benches



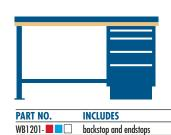
WB1200-

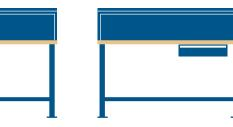











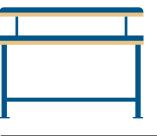

















PART NO.	INCLUDES
WB1103-	12" adjustable riser shelf w/backstop
	workbench backstop and endstops



PART NO.	INCLUDES
WB1203-	12" adjustable riser shelf w/backstop
	workbench backstop and endstops











Workbenches with 1 Leg and Customer-Specified Cabinet

Includes

- 1 Lista Leg (leg is 33 1/2" high)
- 1 stringer
- · cabinet pedestal specified by customer

9630 size worksurface available only in butcher block for these Easy-Order benches



PART NO. WB0300-

Workbenches with 2 Cabinets

Includes

PART NO.

WB1400-

- 1 MP0600-0402NA-F6KA cabinet*
- 1 MP0600-0202NA-F6KA cabinet*

*includes keyed-alike locks

Includes

- 1 MP0600-0501NA-F6KA cabinet*
- 1 MP0600-0204D-F6KA cabinet* *includes keyed-alike locks



PART NO. WB1500-

Workbenches with

Includes

• 2 cabinet pedestals specified by customer



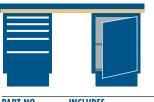
PART NO. WB0600-



PART NO. **INCLUDES** WB0301backstop and endstops



PART NO.	INCLUDES
WB1401-	backstop and endstops







PART NO.	INCLUDES
WB0601-	backstop and endstops



PART NO.	INCLUDES
WB0302-	stationary riser shelf with
	backstop and full rear panel
	workbench endstops



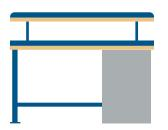
PART NO.	INCLUDES
WB1402-	stationary riser shelf with
	backstop and full rear panel
	workbench endstops



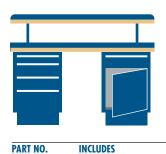
PART NO.	INCLUDES
WB1502-	stationary riser shelf with
	backstop and full rear panel
	workbench endstops





PART NO.	INCLUDES
WB0602-	stationary riser shelf with
	backstop and full rear panel
	workbench endstops

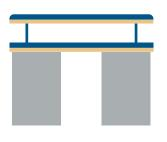


PART NO.	INCLUDES
WB0303-	12" adjustable riser shelf w/backstop
	workbench backstop and endstops









WB0603-■■□ 12" adjustable riser shelf w/	backstop
workbench backstop and	endstops





WB1403-



12" adjustable riser shelf w/backstop

workbench backstop and endstops



Easy-Order Industrial Mobile Workbenches

Easy-Order mobile workbenches include MP Width (22 3/16" wide) cabinet pedestal (see page 45 for description). They include 2 fixed and 2 swivel 6" x 2" casters with wheel locks.

How to order an Easy-Order Industrial Mobile Workbench

- 1. Select Easy-Order workbench configuration.
- 2. Select worksurface style. See page 31 for descriptions.

LTS = Lista Top GLS = Galvanized steel PLS = Plastic laminate BTS = Butcher block

All worksurfaces have a standard square edge and are 30" deep.

3. Select worksurface size.

4830 = 48" long x 30" deep 6030 = 60" long x 30" deep **7230** = 72" long x 30" deep 9630* = 96" long x 30" deep *available only in butcher block (BTS)

4. □ **Select paint color.** For color chart, see back cover or below.

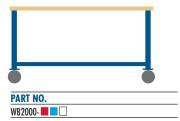
EXAMPLE: to order a WB2201 workbench with a 72" long plastic laminate worksurface and Bright Blue paint, the part number would be WB2201-PLS7230BB.

Mobile Workbenches with 2 Lista Mobile Legs

Includes

- 2 Lista Mobile Legs (legs are 33 ¹/₂" high)

9630 size worksurface available only in butcher block for these Easy-Order benches




Mobile Workbenches with 2 Legs and 1 Drawer

Includes

- 2 Lista Mobile Legs (legs are 33 1/2" high)
- 1 HC/MP150-WB-RG hanging drawer

9630 size worksurface available only in butcher block for these Easy-Order benches



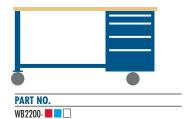


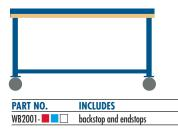
Mobile Workbenches with 1 Leg and 1 Cabinet

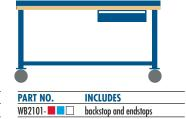
Includes

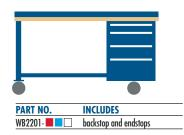
- 1 Lista Mobile Leg (leg is 35 ½" high)
- 1 stringer
- 1 MP0600-0402NA cabinet

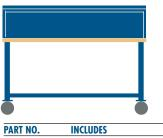
9630 size worksurface available only in butcher block for these Easy-Order benches













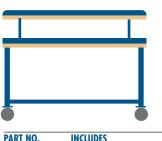








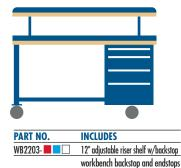
PART NO.	INCLUDES
WB2202-	stationary riser shelf with
	backstop and full rear panel
	workbench endstops







PART NO.	INCLUDES
WB2103-	12" adjustable riser shelf w/backstop
	workbench backstop and endstops













Mobile Workbenches with 1 Leg and 1 Cabinet

Includes

- 1 Lista Mobile Leg (leg is 35 ½" high)
- 1 stringer
- 1 MP0600-0202NA cabinet

9630 size worksurface available only in butcher block for these Easy-Order benches

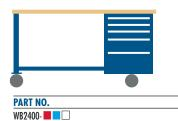


PART NO. WB2300-

Includes

- 1 Lista Mobile Leg (leg is 35 ½" high)
- 1 stringer
- 1 MP0600-0501NA cabinet

9630 size worksurface available only in butcher block for these Easy-Order benches









PART NO.	INCLUDES
WB2401-	backstop and endstops



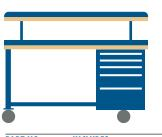
PART NO.	INCLUDES
WB2302-	stationary riser shelf with
	backstop and full rear panel
	workbench endstops



PART NO.	INCLUDES
WB2402-	stationary riser shelf with
	backstop and full rear panel
	workbench endstops



I AIRT ITO	III TEODES
WB2303-	12" adjustable riser shelf w/backstop
	workbench backstop and endstops



PART NO.	INCLUDES
WB2403-	12" adjustable riser shelf w/backstop
	workbench backstop and endstops



This corporate aircraft operator wanted to upgrade its maintenance facility to match the quality of its aircraft. Several mobile benches, including this mobile inspection station, are used in the company's hangar and support shop.



The mobile workbench used at this government training center brings repair tools and parts right to the point of use, without sacrificing durability and drawer storage space. For information on ordering mobile workbenches with two cabinet pedestals, contact your Lista distributor.