

STOCK HING EVERYT FOR IMMEDIATE SHIPPING!

8 QUS270CL

5

18" x 16-1/2" x 11"

EFT
WR12-107CL
12"W x 36"L x 74"H



WR12-114CL	44 Q	SB114CL	23-5/8" x 8-3/8" x 4"			
WR12-116CL	33 Q	SB116CL	23-5/8" x 11-1/8" x 4"			
Fastest Shipping IN THE INDUSTRY			PR	EST CE NTEED!		
Clear-View Ultra Stack and Hang Bins Wire Packages						
	NO. OF	NO. OF BINS	BIN SIZE L" x W' x H"	PRICE EACH		
		12" x 36" x 74	" Unit			
WR8-239CL	8	28 QUS239C	L 10-3/4" x 8-1/4" x 7"			
WR7-245CL	7	24 QUS245CI	_ 10-7/8" x 16-1/2" x 5"			
		14" x 36" x 74	" Unit			
WR10-230240CI	L 10	36 QUS230CI 12 QUS240CI				
WR8-240CL	8	28 QUS240CI	_ 14-3/4" x 8-1/4" x 7"			
WR8-250CL	8	14 QUS250CI	_ 14-3/4" x 16-1/2" x 7"			
		18" x 36" x 74	" Unit			
WR8-255CL	8	21 QUS255CI	_ 16" x 11" x 8"			
WR6-260CL	6	15 QUS260CI	_ 18" x 11" x 10"			
WR6-265CL	6	20 QUS265CI	_ 18" x 8-1/4" x 9"			

	ts of any bin ble in 20 pop		
		ind raised	
Ą	1		
		Contraction of the second seco	
		and the second	and the second

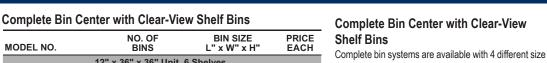
- Manufactured of FDA approved, heavy-duty tri-clear

- polypropylene allowing quick identification of the
- Wire Packages
- **Clear-View Ultra Stack and Hang Bins**

C1

with bins!

PACKAGES




bins on a 12" x 36" x 36" unit. This all-purpose bin center is an economical high density storage system that

provides easy visibility to stored contents.

Special Pricing Lis

COMPLET

clear-view bin wire packages







Clear-View Shelf Bin Wire Packages							
MODEL NO.	NO. OF BINS	BIN SIZE L" x W' x H"	PRICE EACH				
12" x 36" x 74" Unit, 12 Shelves							
WR12-101CL	77 QSB101CL	11-5/8" x 4-1/8" x 4"					
WR12-102CL	55 QSB102CL	11-5/8" x 6-5/8" x 4"					
WR12-107CL	44 QSB107CL	11-5/8" x 8-3/8" x 4"					
WR12-109CL	33 QSB109CL	11-5/8" x 11-1/8" x 4"					
18" x 36" x 74" Unit, 12 Shelves							
WR12-103CL	77 QSB103CL	17-7/8" x 4-1/8" x 4"					
WR12-104CL	55 QSB104CL	17-7/8" x 6-5/8" x 4"					
WR12-108CL	44 QSB108CL	17-7/8" x 8-3/8" x 4"					
WR12-110CL	33 QSB110CL	17-7/8" x 11-1/8" x 4"					
24" x 36" x 74" Unit, 12 Shelves							
WR12-105CL	77 QSB105CL	23-5/8" x 4-1/8" x 4"					
WR12-106CL	55 QSB106CL	23-5/8" x 6-5/8" x 4"					
WR12-114CL	44 QSB114CL	23-5/8" x 8-3/8" x 4"					

WR6-36-1236-109CL 12"W x 36"L x 36"H

Exclusive! **Clear-View Shelf Bin Wire Packages**

- · Easy boltless assembly
- · Wire allows air to circulate as well as provides
- ideal product visibility · Durable chrome finish ensures years of heavy-
- duty dependability and service
- · All welded shelf construction is supported with architectural wire trusses to provide 800 lb. capacity per shelf
- · Bins are available in Clear

SÍ.

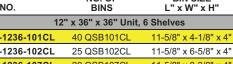


WR5-270CL



WR8-240CL









?