

THE R CABINET



DISTINCTIVE FEATURES

- Heavy-duty construction with 400 lb. load capacity per drawer
- Includes welded reinforcements to provide rigidity and sturdiness to the housing
- Stylish, distinctive and timeless design
- Lifetime warranty on the drawer sliding system
- Choose from 20 colors to match your image
- Made in North America


OPTIMIZED STORAGE SPACE: STORE MORE, MORE EFFECTIVELY



THE R CABINET

IDEAL FOR A RANGE OF ENVIRONMENTS

SERVICE COUNTERS



TOOL BOXES



WORKBENCHES



Rousseau's modular cabinets boast a heavy-duty and distinct design that is ideal for all environments. They are market-leading products thanks to the wide range of dimensions and accessories available, their modular design and, above all, their durability. This is why we proudly offer a lifetime warranty on the drawer sliding system.

THE R CABINET HEAVY-DUTY, VERSATILE, RELIABLE AND DURABLE

You will love the distinctive design and impressive versatility of the R cabinet. Whether you need just one unit or one hundred, our specialists will help you build your ideal configuration.

With a choice of stationary or mobile, countless housing and drawer dimensions, different work surfaces and a wide variety of partitioning accessories, your cabinet will be your perfect work partner.



MULTIPLE CONFIGURATIONS

- Mobile
- Stacked
- Stationary
- Back-to-back
- Side-by-side














SPECIFICATIONS







18"*, 24", 30", 36", 48", 54", 60"



18", 21", 24", 27"



28", 30", 34", 38", 44"*, 58"*

* Not available for mobile versions

** Certain restrictions apply to width-depth combinations.

POWER FEED PANELS

Air connections, USB ports, phone jacks and power outlets



WORK SURFACE TYPES







Laminate Painted steel



Steel and rubber

COMPUTER STAND

Stands available for laptops, tablets, monitors, and keyboard and mouse

DRAWER ACCESSORIES






PVC drawer liner Foam for tools






Protective foam Partitions and



Groove trav



SECURITY SYSTEMS



Lock all drawers Secure keyless with one turn of locking the key













MOBILITY

Various high-quality casters available





DID YOU KNOW?

One of Rousseau's biggest strengths is our wide range of color options. Choose from 20 standard colors.







THINK INNOVATION DURABILITY QUALITY

HERE ARE SOME SOLUTIONS

Go to rousseau.com for more suggested models.



30" × 21" × 32"	R5ADD-3003
30" × 27" × 32"	R5ADG-3003



36" × 18" × 40"	R5AEC-3805
36" × 24" × 40"	R5AEE-3805



36" × 18" × 45 ½"	R5BEC-3801
36" × 24" × 45 1/4"	R5BFF-3801



36" × 18" × 37½"	R5BEC-3001
36" × 24" × 371/"	D5BEE-3001



36" × 24" × 74"	R5XFF-1003



48" × 24" × 60"	R5AHE-5809
48" × 27" × 60"	R5AHG-5809



48" × 24" × 40"	R5AHE-3807
48" × 27" × 40"	R5AHG-3807



48" × 24" × 37½"	R5BHE-3011
48" × 27" × 37½"	R5BHG-3011



48" × 24" × 40"	R5AHE-3803
10" > 27" > 10"	D5AUC 2902



48" × 27" × 45½"	R5DHG-3803
60" × 27" × 45 ½"	R5DKG-3803




R5AKE-5801	60" × 24" × 60"
R5AKG-5801	60" × 27" × 60"



72" × 24" × 40" R5XLE-1102

For more information, contact our representative:





Usable height of drawers is minus one (1) inch.



Drawer partitioning is included in all models with drawers featured on this page.

ROUSSEAU METAL INC.





