Work station

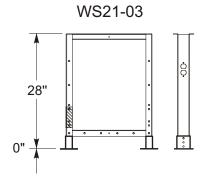
Legs with extensions or caster adaptors

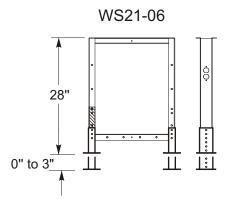
Please be certain to have the latest version of this technical document before using it.

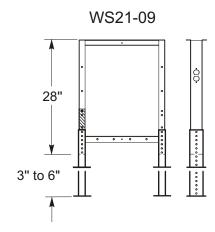
- Please refer to assembly giude W10 for more information.
- Légend:

=Position of stringer

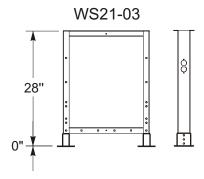
Open leg 28" H + extensions

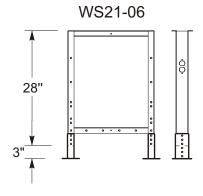


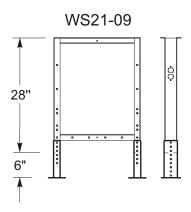




Closed leg 28" H + extensions



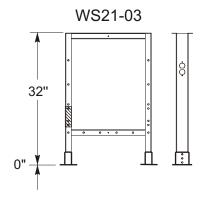


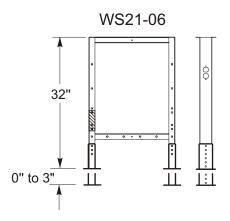


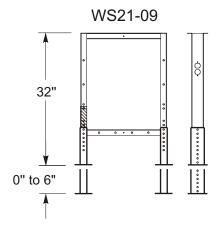
• Légend:

=Position of stringer

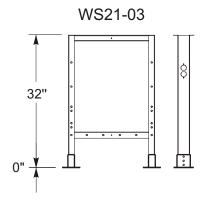
Open leg 32" H + extensions

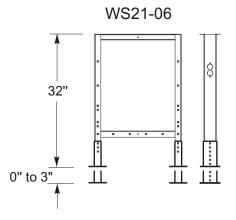


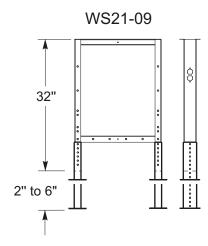




Closed leg 32" H + extensions







Open and closed legs 34" H + extensions

