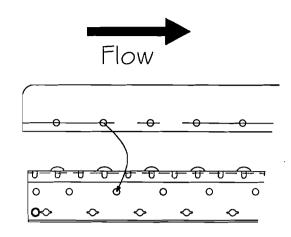
Guardrail Installation SPAN-TRA

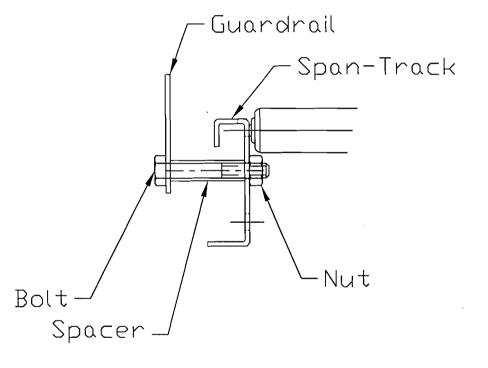
by UNEX

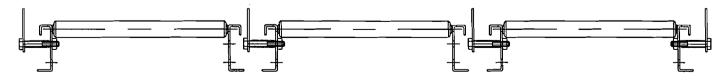
the carton flow Authority



1. Center the guardrail along the edge of the track. The quardrail should be approximately the same length as the track.

2. Linig up holes, as shown. Fasten the quardrail to the track using the supplied spacers and bolts. A bolt every 16" is recommended.





Using one piece of guardrail on each track, and two pieces at the end of the bay, windows or lanes are created.

UNEX Mfg. 50 Progress Place. Jackson, NJ 08527