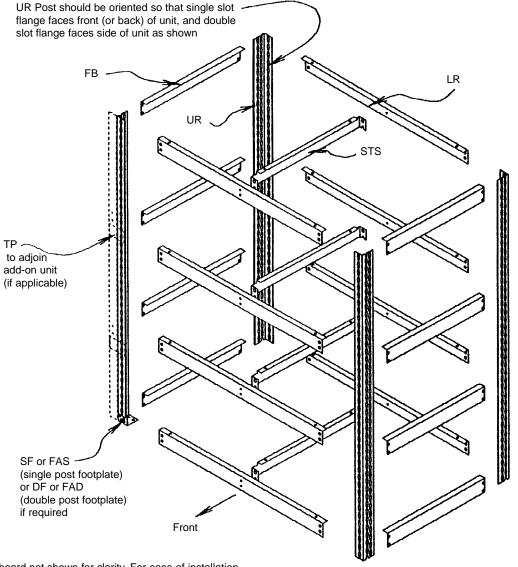
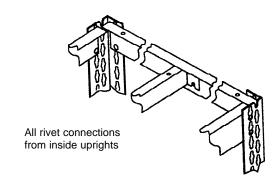
RiveTier. I

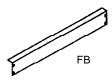
Assembly Instructions RiveTier 1 Record Archive Shelving



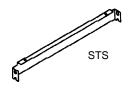
NOTES

- Particle board not shown for clarity. For ease of installation, shorter depth units should be assembled from the bottom up, inserting particle board as each shelf level is assembled.
- Rivets on beams insert into key slots on posts. Beam must be hit firmly with mallet to seat rivets properly.
- Bottom beam level to be 3" max. from ground level.

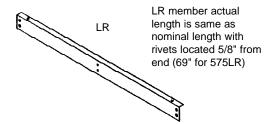




FB member is 2-5/16" shorter than nominal length with rivets located 1/4" from end (27-11/16" for FB30)



STS required for 69" wide units





© 2001 Western Pacific Storage Systems